

Executive Summary



OFFERING SUMMARY

Available SF: 2,400

Lot Size: 2.0 Acres

Market: Phoenix

Submarket: Queen Creek

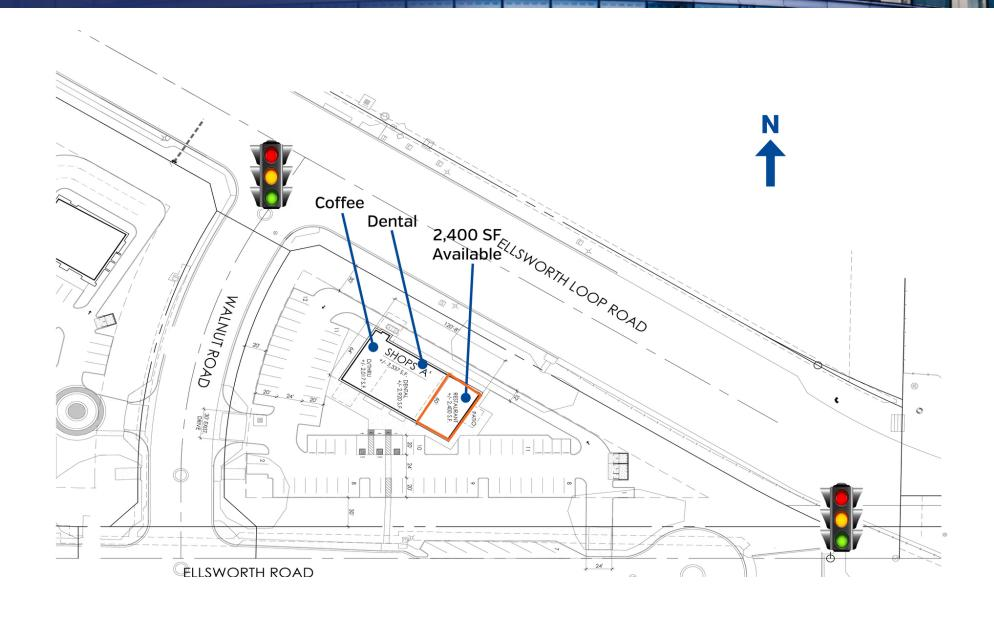
Traffic Count: +50,000 CPD

PROPERTY OVERVIEW

Located in the hottest area in the SE Valley! Across the street from major retailers and restaurants. Adjacent to Fulton Homes and just South of the SR-24 Freeway. All of the traffic funnels here into Queen Creek and San Tan Valley.

PROPERTY HIGHLIGHTS

- Only 2,400 SF end-cap remaining with patio!
- Already signed coffee user and dental group
- Over 50,000 Cars Per Day
- · Dominant intersection
- 3 Traffic lights right in front of the property
- · Rapidly growing area

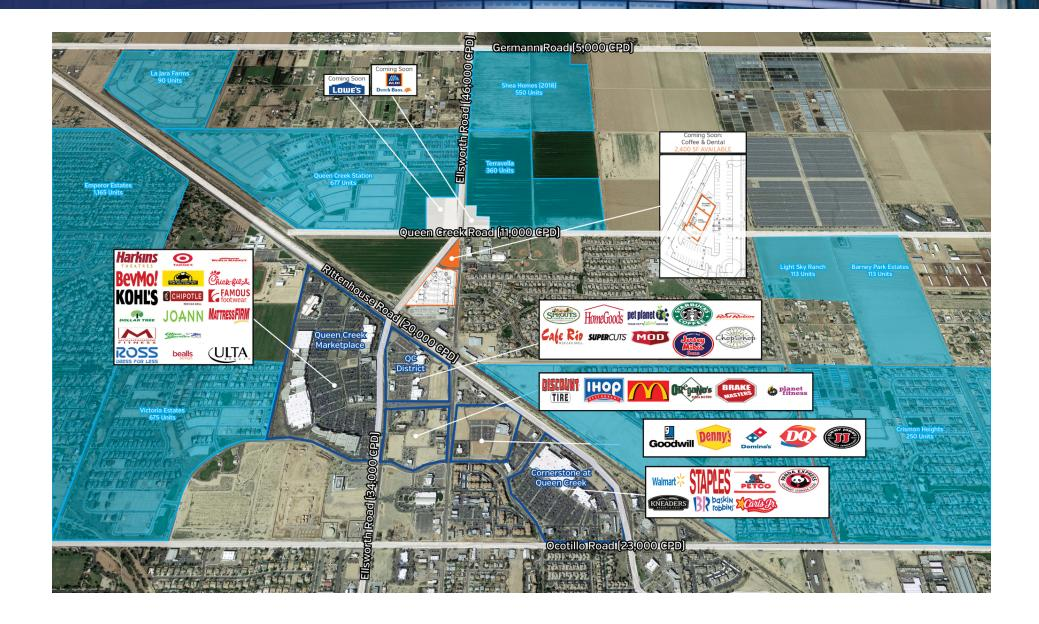


2 Acre Pad | Rendering

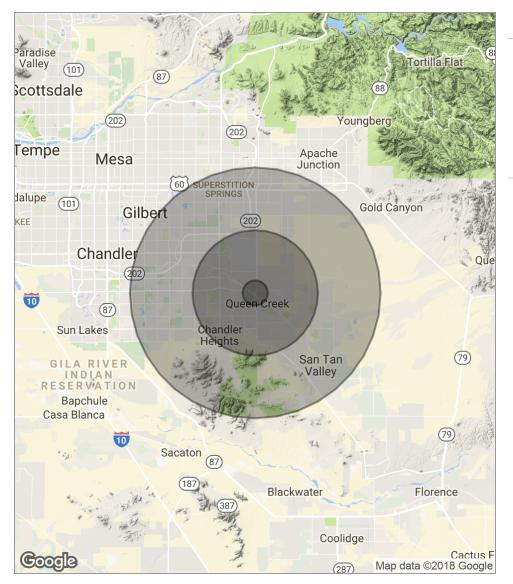




Location Maps



Demographics Map



POPULATION	1 MILE	5 MILES	10 MILES
Total population	2,139	61,266	343,200
Median age	27.5	30.0	33.1
Median age (male)	27.1	29.4	32.3
Median age (Female)	29.0	30.0	33.7
HOUSEHOLDS & INCOME	1 MILE	5 MILES	10 MILES
HOUSEHOLDS & INCOME Total households	1 MILE 579	5 MILES 18,267	10 MILES 114,036
Total households	579	18,267	114,036

^{*} Demographic data derived from 2010 US Census